# MASTER PLAN DIAGRAMS KATELLA HIGH | OVERVIEW





## **MASTER PLAN DIAGRAMS** KATELLA HIGH | EXISTING



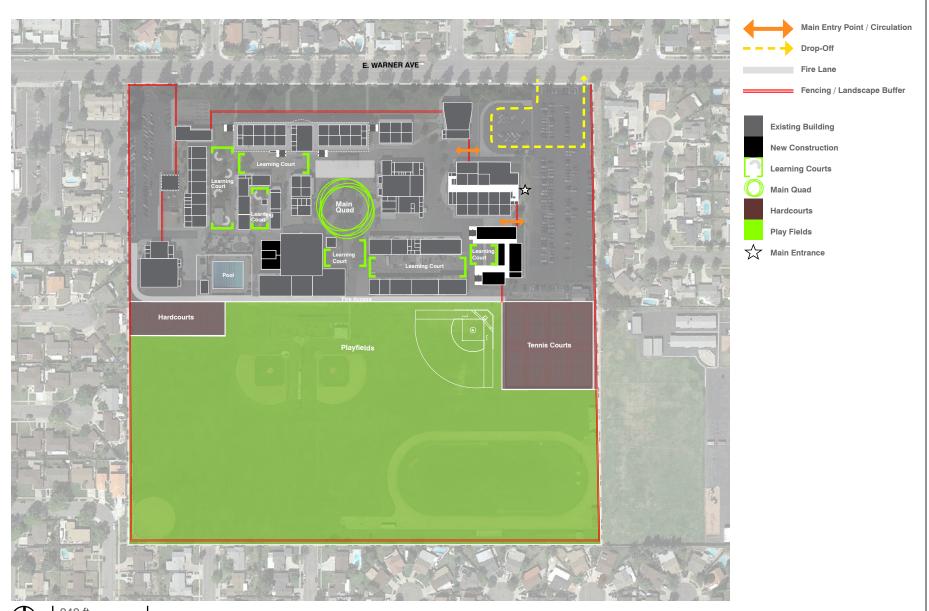
2,571 58 12 18 88

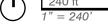
Page 350



July 2014

# MASTER PLAN DIAGRAMS KATELLA HIGH | PROPOSED OVERALL + CIRCULATION







1" = 200

# MASTER PLAN DIAGRAMS KATELLA HIGH | PROPOSED



	New Construction
$\downarrow\downarrow\downarrow$ $\downarrow$	Reconfigure
	Classrooms, CR
	Classiconis, on
	Science Labs, SCI
	Special Education
	Electives Lab spaces will be determined program need. They could incl PBL, STEM, or other elective. Computer Lab
	Computer Lab
	Admin / Faculty
	FW - Faculty Work, FL - Faculty
	Library / MPR
	Food Service
	Physical Ed / Athletics
	Room
	Support Spaces S - Storage, T - Toilets, O - Offic U - Utilities & Building Support,
	C - Custodial
Learning	Courts
Main Qua	ad ements)
Hardcou	rts
Play Field	ds
Main Ent	rance
Fire Lane	
- Fencing	/ Landscape Buffer
Drop - Of	if .
Біор О	
Planning Capa	
Planning Capa Teaching Stati	acity: 2,500
Planning Capa Teaching Stati Classrooms	acity: 2,500 ions
Planning Capa Teaching Stati	acity: 2,500 ions 52 12 23
Planning Capa Teaching Stati Classrooms Science Labs Elective	acity: 2,500 ions  52 12 23 Sub Total: 87
Planning Capa Teaching Stati Classroom Science Labs Elective	acity: 2,500 ions  52 12 23 Sub Total: 87 cialist Program / 2
Planning Capa Teaching Stati Classroom Science Labs Elective	acity: 2,500 ions  52 12 23 Sub Total: 87  ate, RSP/MM ion 4

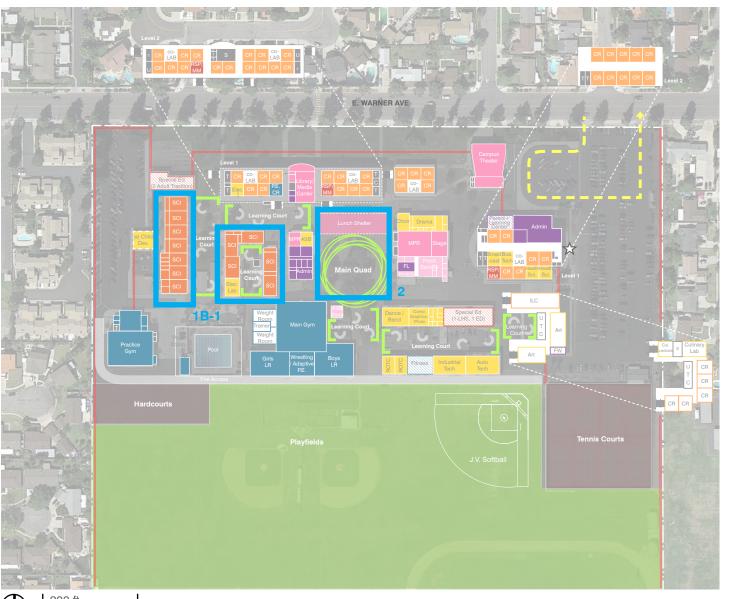
Modernization

July 2014 Page 352



**Grand Total:** 

# MASTER PLAN DIAGRAMS KATELLA HIGH | PROPOSED-PHASE 1





Modernization

- Flexible furniture, equipment and technology infrastructure at some Classrooms (\*Scope of work and areas of work to be determined)
- New lunch shelter and Main Quad site improvements
- 3. Safety & security improvements including fencing, cameras and locks

Phase 1B (included if additional funding becomes available)

Reconfigure / Modernization of existing
 Science Lab building



## **MASTER PLAN DIAGRAMS** KATELLA HIGH | PROGRAM

Katella High School ANAHEIM UNION HIGH SCHOOL DISTRICT

2500 Student Program

## **New Construction Statistical Summary**

2500 Student Master Plan Capacity (District Loading @ 27 Students/Teaching Station = 93 TS)

625 Students/Grade (Grades 9-12)

125 Students/Period = (4) Teaching Stations (6 Period Day, 32 Students/TS)

### Academic Core

Academic Core						
	State/Local	Regular	Regular	State	AUHSD	Square
	Capacity	Classroom	Lab	Loading	Loading	Footage
Core Academic + Foreign Language	27/32	5	0	135	160	8,598
Science	27/32	0	0	0	0	0
Performing Arts	27/32	0	0	0	0	0
Multi-Media Arts	27/32	0	2	54	64	5,586
Business/Design/Engineering	27/32	0	0	0	0	0
Transportation/Alternative Energy	27/32	0	0	0	0	0
Industrial Technology	27/32	0	0	0	0	0
Hospitality Tourism Recreation	27/32	1	1	27	32	4,469
Specialized Electives	27/32	0	0	0	0	0
Physical Education	27/0	0	0	0	0	8,732
ASB + Career Center	27/0			0	0	(In SF Below)
Total - Academic Core		6	3	216	256	27,386
RSP	13/28	3	-	39	84	(In SF Below)
Special Ed - Mod	13/15	4	-	52	60	12,090

39,475 Total: All Spaces 307

Student/Staff Support

3,990 Student Support Services: Library/Media Center: n Student Union/Campus Center: Faculty Support Services: 0 Food Service/Custodial Support: 8,333 Total Student/Staff Support: 12,323

> Grand Total - Gross SF: 51,798

## Katella High School ANAHEIM UNION HIGH SCHOOL DISTRICT

Non-Scheduled

**Educational Program Specification** 

	· · · · · · · · · · · · · · · · · · ·							
Depart:	Space:	Type	:Area:	Number:	Total	Depa	artment by	Туре
					Area:	SC/NS	ANC	SP
	•					Scheduled	Ancillary	Support

## Base Program - Academic Core

### Academic Core

Jaci	mig c	JidiiOlis							
	1	Standard Classroom (2 RSP)	SC	960	5	4,800			
	2	Shared Commons	ANC	240	5	1,200			
							4,800	1,200	0
							6,0	000	

PLC - Collaborative Teaming Area

3 Staff Collaboration	ANC	300	1	300			
4 Staff Toilets	ANC	65	1	65			
5 Storage	ANC	100	1	100			
					0	465	0
						65	

	4,800	1,665	0
Sub-Total Academic Core Net SF:			6,465
Circulation/Support @ 25% (x 1.33):			2,133
Total Academic Core Gross SF:			8,598

Note: 9 Standard Teaching Stations/Cluster = 55 Standard Teaching Stations 16 English + 12 History + 8 Foreign Language + 16 Math + 3 RSP = 55 Standard Teaching Stations

> July 2014 Page 354



Facilities Master Plan

## **MASTER PLAN DIAGRAMS** KATELLA HIGH | PROGRAM

## Katella High School ANAHEIM UNION HIGH SCHOOL DISTRICT

Educational	Program	Specification

Depart:	Space:	Type	Area:	Number:	Total	Depa	rtment by	Type
					Area:	SC/NS	ANC	SP
						Scheduled	Ancillary	Support

Non-Scheduled

## Special Education - Mod

RSF	/MM

/	IVIIVI							
	8 Classroom	SC	960	3	2,880			
						2,880		0
						2,8	80	

## Special Education - LHS, SH, Autism

9	MM, DHH, VI, OH, O+M	SC	0	0	0	Mainstrear	m/Learning	Center
10	LHS,SH,Autism Classroom	SC	960	1	960			
11	Toilets/Hygiene	ANC	270	1	270			
12	Sensory	ANC	250	2	500	Additional	Room	
13	Living Skills	ANC	320	1	320			
14	Laundry	ANC	100	1	100			
15	Conference	ANC	120	1	120			
						960	1,310	0
		2,2	270					

## Special Education - Adult Transition

olal Ea	addition fladic framework							
19	AT Classroom	SC	960	2	1,920			
20	Toilets/Hygiene	ANC	270	1	270			
21	Focus	ANC	250	1	250			
22	Living Skills	ANC	320	1	320			
23	Conference	ANC	120	1	120			
						1,920	960	0
						2,8	880	

## Special Education - ED

CCI	ai Lu	dcallon - LD							
	24	ED Classroom	SC	960	1	960			
	25	Focus	ANC	100	1	100			
							960	100	0
							1,0	060	

	Г
Sub-Total Special Education Net SF:	
Circulation/Support @ 25% (x 1.33):	
Total Special Education Gross SE:	

	6,720	2,370	0
b-Total Special Education Net SF:			9,090
Circulation/Support @ 25% (x 1.33):			3,000
Total Special Education Gross SF:			12,090

## **Electives**

CTE Programs: Media Production Arts, Res/Com Construction, Business Management, Child Development Culinary, Army/ROP, Systems Diagnostics + Service/ROP

## Katella High School ANAHEIM UNION HIGH SCHOOL DISTRICT

Non-Scheduled

**Educational Program Specification** 

Depart:	Space:	Type:	Area:	Number:	Total	Department by T			
					Area:	SC/NS	ANC	SP	
			-			Scheduled	Ancillary	Support	

### Multi-Media Arts Visual Arts

Juditio	,									
	2D Studios							1,800		
60	Art 2D Drawing/Paint/Multi-Media Lab	SC	1,600	1	1,600	(1 2D/1 Mul	ti-Media Digi	tal Lab)		
61	Storage/Work Room	ANC	200	1	200					
	3D Studios 2,4									
62	Art 3D Sculpture/Ceramics Lab	SC	1,800	1	1,800					
63	Kiln	ANC	100	1	100					
	Clay/Project Storage Room	ANC	300	1	300					
65	Storage/Work Room	ANC	200	1	200					
	Digital Photography									
66	Design/Photography Lab	SC	1,200	0	0					
67	Storage/Work Room	ANC	200	0	0					
						3,400	800	0		
						4,2	200			

	3,400	800	0
Sub-Total Multi Media Arts Net SF:			4,200
Circulation/Support @ 25% (x 1.33):			1,386
Total Multi Media Arts Gross SF:			5,586

## Hospitality, Tourism and Recreation

1111116	ai y								
- [	95	Culinary Lab	SC	2,000	1	2,000			
- [	96	Culinary Lecture	SC	960	1	960			
- [	96	Storage	ANC	200	2	400			
ſ							2,960	400	0
_							2.0	160	

	2,960	400	C
Culinary Classrooms:			3,360
Circulation/Support @ 25% (x 1.33):			1,109
Total Culinary Gross SF:			4,469



## MASTER PLAN DIAGRAMS KATELLA HIGH | PROGRAM

## Katella High School ANAHEIM UNION HIGH SCHOOL DISTRICT

Depart:	Space:	Type	Area:	Number:	Total	Department by Type		Туре
					Area:	SC/NS	ANC	SP
			-		-	Scheduled	Ancillary	Support

Non-Scheduled

## **Physical Education**

/mr	nasıur	n								
	95	Auxillary Gymnasium	NS	9,000	0	0				
	96	Lobby/Hall of Fame	ANC	1,000	0	0				
	97	Concessions	ANC	200	0	0	1			
	98	Ticket Booth	ANC	75	0	0	1			
	99	Gym Storage	ANC	200	0	0				
	100	Boys/Girls Locker/Shower Room	ANC	2,400	0	0	1			
		Boys/Girls Toilet	ANC	250	0	0	]			
	102	Boys/Girls Equipment Storage	ANC	200	0	0				
	103	Boys/Girls PE Staff Office/Locker	ANC	600	0	0	(Includes T	/Sh/Changin	g Area)	
	104	Coaches Meeting/Video Room	ANC	400	0	0				
	105	Off-Site Coaches Room	ANC	400	0	0				
	106	Training/Treatment Room	ANC	900	1	900	1			
	107	Boys/Girls JV Locker Room	ANC	600	0	0				
	108	Boys/Girls Varsity Locker Room	ANC	900	0	0				
	109	Uniform Storage	ANC	1,000	0	0	1			
	110	Athletic Equipment Storage	ANC	1,000	0	0				
							0	900		0
,							91	00		

## Athletic Teaching Stations

ıeı	ic rea	acriing Stations							
	111	Weight Room	NS	1,800	2	3,600			
	112	Fitness Room	NS	2,400	1	2,400			
	113	Health Classroom	NS	960	1	960	1		
	114	Wrestling Room	NS	1,800	0	0	(Space for	40' x 40' Mat	j
	115	Wrestling Storage	ANC	200	0	0	1		
							6,960	0	0
							6,9	960	

	6,960	900	0
Sub-Total Physical Education Net SF:			7,860
Circulation/Support @ 10% (x 1.111):			872
Total Physical Education Gross SF:			8,732

## Katella High School ANAHEIM UNION HIGH SCHOOL DISTRICT

**Educational Program Specification** 

Depart	: Space:	Type:	Area:	Number:	Total	Depa	artment by	Type
					Area:	SC/NS	ANC	SP
						Scheduled	Ancillary	Support
						Non-Schedule	d	

## Base Program - Student/Staff Support Services

## Independent Learning Center (ILC)

սեր	Jenue	TIL LEGITING CETTER (ILC)						
	99	ILC Classroom	NS	960	1	960		
	100	Workstations	SP	75	6	450		
	101	Collaborative Work Area	SP	960	1	960		
	102	Conference	SP	200	1	200		
	103	Independent Work Area	SP	330	1	330		
	104	Storage	SP	100	1	100		
								3,000
							n	

	0	0	3,000
Sub-Total Student Support Services Net SF:			3,000
Circulation/Support @ 25% (x 1.33):			990
Total Student Support Services Gross SF:			3.990

### **Nutrition Services**

od <u>Se</u>	ervice/Student Dining							
1	33 Kitchen/Food Prep	SP	2,350	0	0			
1	34 Dry Storage	SP	250	0	0			
1	35 Walk-In Refrigerator/Freezer	SP	125	0	0			
1	36 Serving Line	SP	800	0	0			
_ 1	37 Serving Windows	SP	150	0	0			
_ 1	38 Changing Room/Toilet	SP	95	0	0			
1	39 Food Service Director Office w/Safe	SP	150	0	0	(2 Workstatio	ns)	
1	40 Recieving Area	SP	100	0	0			
1	41 Lunch Shelter	SP	7,500	1	7,500	(1000 Studen	its)	
Г						0	0	7,500
						٥		

## **Custodial Services**

142 Custodian Office	SP	100	0	0			
143 Custodian/Maintenance Workroom	SP	300	0	0			
144 Supply/Grounds Storage	SP	400	0	0			
145 Golf Cart Garage/Storage	SP	500	0	0	(4 Golf Carts	s)	
					0	0	C
					C	)	

	0	0	7,500
Sub-Total Food Service/Custodial Net SF:			7,500
Circulation/Support @ 10% (x 1.111):			833
Total Food Service/Custodial Gross SF:			8,333

## **Square Footage Summary**

	24,840	6,135	10,500
Sub-Total Base Program Net SF:			41,475
Total Circulation/Support:			10,323
Total Base Program Gross SF:			51,798



# MASTER PLAN DIAGRAMS KATELLA HIGH | PROJECT COST SUMMARY

SCOPE OF WORK CATEGORIES	TOTAL	PROPOSED PHASE 1A	PROPOSED PHASE 1B
Modernize & Reconfigure Existing Classroom & Lab Buildings	\$5,682,000	\$0	\$0
2. Existing Building Systems & Toilets	\$7,286,000	\$0	\$0
3. Site Utilities	\$2,300,000	\$0	\$0
4. New Construction Classrooms	\$5,876,000	\$0	\$0
5. Design Lab, Science, and Career Tech Education	\$13,623,000	\$0	\$2,120,000
6. Performing Arts Improvements	\$2,253,000	\$0	\$0
7. Multipurpose / Food Service Improvements	\$3,531,000	\$1,347,290	\$0
8. Physical Education Improvements	\$9,221,000	\$0	\$0
9. Administration & Staff Support	\$29,000	\$0	\$0
10. Student Collaboration & Student Support Services	\$1,011,000	\$0	\$0
11. Safety & Security	\$1,749,000	\$955,710	\$0
12. Outdoor Learning Quads	\$2,514,000	\$1,197,000	\$0
13. Exterior Play Fields & Hardcourts	\$4,080,000	\$0	\$0
14. 21st Century Learning Classroom Flexibility	\$2,450,000	\$1,225,000	*Phase 1A scope is included \$0 in Phase 1. If additional funding becomes available then Phase
15. Technology Infrastructure	\$1,585,000	\$792,500	1B scope of work shall be the next priority for implementation
Total Construction / Project Cost (2014\$)	\$63,190,000	\$5,517,500	\$2,120,000

